

Isolation Amplifier IS 2300

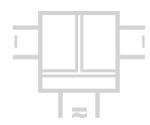
Isolation of Standard Signals with ZERO/SPAN Adjustment

The Isolation Amplifier IS 2300 is used for electrical separation of O(4) to 20 mA signals.

The Zero/Span adjustment on the front panel, the new universal power pack, and the compact design all contribute to its application flexibility. High reliability and Protective Separation are further characteristics that contribute to fault-free equipment operation.

The slim housing with 12.5 mm width saves space in the switch cabinet and facilitates by the practical plug-in screw terminal blocks the assembly.

The new universal power pack for 20 ... 253 V AC/DC means the **IS** 2300 can be used anywhere in the world, with all mains power supplies. The unit's high efficiency contributes significantly to reducing the unit's own heat generation. This is reflected in extremely high reliability and long-term stability. A green LED on the front of the unit has been provided to monitor the power supply.

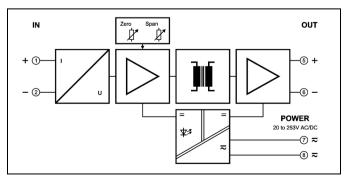


- Zero/Span Adjustment Measurement range compensation on the front panel
- Universal Power Pack for 20 ... 253 V AC/DC Applicable world-wide for all common supply voltages
- **3-port isolation** Protection against erroneous measurements due to parasitic voltages or ground loops
- Ultra-small-sized housing 12.5 mm housing with plug-in screw terminal blocks
- High accuracy No falsification of measured signal
- **Protective Separation** Protects service personnel and downstream devices against impermissibly high voltage
- Maximum reliability No maintenance costs
- 5 Years Warranty

Defects occurring within 5 years from delivery date shall be remedied free of charge at our plant (carriage and insurance paid by sender)



Block diagram





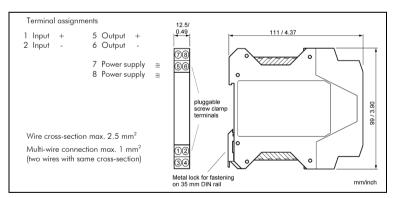
Technical Data

Input				
Input signal ¹⁾	0(4) 20 mA			
Input resistance	Approx. 25 Ω			
Overload	≤ 200 mA			
Output				
Output signal ¹⁾	0(4) 20 mA			
Load	\leq 12 V (600 Ω at 20 mA)			
Linear transmission range	- 2 + 110 %			
Residual ripple	$< 10 \text{ mV}_{ms}$			
General Data				
Transmission error	< 0.1 % full scale			
Temperature coefficient ²⁾	< 100 ppm/K			
Zero/Span compensation	± 5 %			
Cut-off frequency -3 dB	1 kHz			
Response time T99	0.7 ms			
Test voltage	4 kV AC, 50 Hz, 1 min. input against output against power supply			
Working voltage ³⁾ (Basic Insulation)	600 V AC/DC for overvoltage category II and pollution degree 2 acc. to EN 61010-1			
Protection against electrical shock ³⁾	Protective separation according to EN 61140 by reinforced insulation in accordance with EN 61010-1 up to 300 V AC/DC for overvoltage category II and pollution degree 2 between all circuits			
Ambient temperature	Operation - 20 to + 70 °C (- 4 to + 158 °F)			
	Transport and storage - 35 to + 85 °C (- 31 to + 185 °F)			
Power supply	20 253 V AC/DC AC 48 62 Hz, approx. 2 VA			
	DC approx. 1.0 W			
EMC ⁴⁾	EN 61326-1			
Construction	12.5 mm (0.49") housing, protection class IP 20, mounting on 35 mm DIN rail acc. to EN 60715			
Weight 1) Other signals on request	Approx. 100 g			

1) 2) 3) 4)

Other signals on request. Average TC related to full scale value in specified operating temperature range, reference temperature 23 °C For applications with high working voltages, ensure there is sufficient spacing or isolation from neighboring devices and protection against electric shocks. Minor deviations possible during interference

Dimensions



Subject to change!

Product line

Device	Order No.		
Isolation Amplifier with Zero/Span-compensation	Input	Output	IS 2312 AG
	0(4) 20 mA	0(4) 20 mA	