



Differential pressure gauge For ventilation and air-conditioning, NS 110 Model A2G-10



for further approvals see page 3

Applications

- Differential pressure monitoring for filters
- Pressure monitoring for ventilators
- Overpressure monitoring for clean rooms and also under- and overpressure monitoring for laboratories and operating rooms

Special features

- Fast, tool-free mounting via threaded bezel
- Separated construction of measurement chamber and display area
- Integrated sealing element for direct installation in a ventilation duct or instrument panel
- Available as a built-in or add-on version
- Individual design of dial and scale possible



WIKA data sheet PM 07.40

nuide

Differential pressure gauge, built-in version with threaded bezel, model A2G-10

Description

The model A2G-10 differential pressure gauge is used for monitoring the differential pressure in ventilation and air-conditioning applications. The measuring ranges cover from 0 ... 100 Pa to 0 ... 6,000 Pa. Plus/minus ranges can be fulfilled from -50 ... +50 Pa to -1,500 ... +1,500 Pa.

The separated construction of the measurement chamber and display area ensures that impurities from the process air do not settle on the back of the window.

The differential pressure gauge is available in IP54 and IP65 ingress protection as well as two different mounting versions.

Built-in version

The built-in version with threaded bezel is notable for its fast and tool-free mounting. The built-in case features two back mount connections with a G $\frac{1}{6}$ female thread, into which matching threaded pressure connections are screwed.

Add-on version

With the add-on version, the add-on case is attached with three screws and then the pressure measuring system is fitted into the case. The add-on case features two lower-mount connections with a G $\frac{1}{6}$ female thread, into which matching threaded pressure connections are screwed. The position of each connection can be altered through 90° by rotating the add-on case.

WIKA Part of your business

WIKA data sheet PM 07.40 · 05/2020

Data sheets showing similar products:

Differential pressure gauge, with electrical output signal; model A2G-15; see data sheet PV 17.40 Differential pressure gauge Eco; model A2G-05; see data sheet PM 07.42 Differential pressure gauge, nominal size 63; model A2G-mini; see data sheet PM 07.43

Specifications

Differential pressure gauge, model A2G-10				
Version	Standard versionSilicone-free version			
Nominal size in mm	110			
Measuring range	 0 100 Pa to 0 6,000 Pa -50 +50 Pa to -1,500 +1,500 Pa Other plus/minus ranges on request 			
Unit	 Pa kPa inWC mbar 			
Scale	Single scaleDual scale			
Accuracy class				
Span ≥ 250 Pa	3.0			
Span 101 249 Pa	5.0			
Span ≤ 100 Pa	10.0			
Process connection	G 1/8 female Threaded pressure connection for measuring hoses with inner diameter 4 6 mm (see "Accessories")			
Movement	Contact-free transmission (SWISS MOVEMENT)			
Materials				
Case components	Plastic, glass-fibre reinforced			
Separating diaphragm	SiliconeEPDM (with silicone-free version)			
Window	Polycarbonate (UV stabilised)			
Dial	Aluminium			
Pointer	Plastic, black			
Mark pointer	WithoutPlastic, red			
Medium	AirNon-flammable and non-aggressive gases			
Permissible temperature				
Medium	-20 +50 °C [-4 +122 °F]			
Ambient	-30 +80 °C [-22 +176 °F]			
Max. working pressure (static pressure)	20 kPa			
Ingress protection per IEC/EN 60529	 IP54 IP65 			
Weight (pressure measuring system)	235 g			

Approvals (option)

Logo	Description	Country
C	GOST Metrology, measurement technology	Russia
B	KazInMetr Metrology, measurement technology	Kazakhstan
-	MTSCHS Permission for commissioning	Kazakhstan
◙	UkrSEPRO Metrology, measurement technology	Ukraine

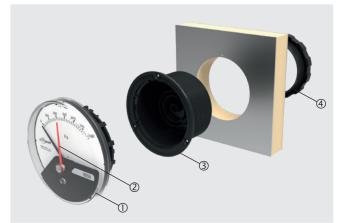
Certificates (option)

- Measurement report per EN 837
- 2.2 test report per EN 10204
- 3.1 inspection certificate per EN 10204

Approvals and certificates, see website

Mounting versions

Built-in version 1)

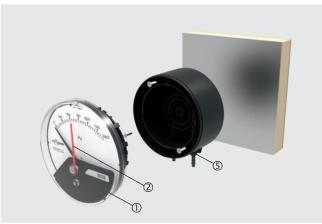


1) Installation for wall thicknesses of 1 ... 70 mm

Legend

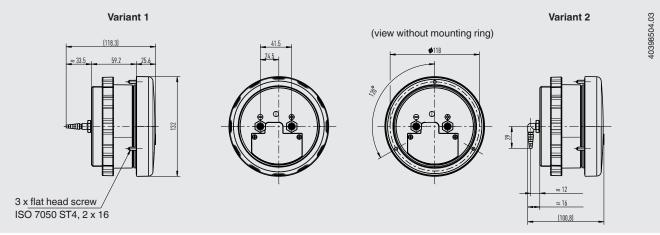
- ① Pressure measuring system
- ② Red mark pointer
- ③ Built-in case
- ④ Threaded bezel
- S Add-on case

Add-on version

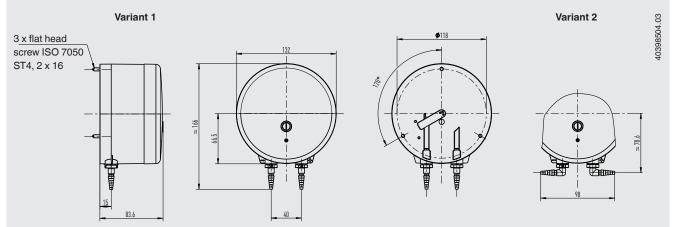


Dimensions in mm

Built-in version with threaded bezel



Add-on version



Legend

Variant 1: With threaded pressure connection, straight, Ø 4 ... 6 mm

Variant 2: With threaded pressure connection, angled, Ø 4 ... 6 mm

Accessories

Description		Order number
	Process connections	
	Threaded pressure connection, straight, Ø 4 6 mm	40423607
	Threaded pressure connection, angled, Ø 4 6 mm	40423526
	With mounting thread G 1/8 for pipes 6.35 mm [1/4"]	40232867
	Combi hose connection for pressure measurement hoses Ø 4 7 mm	40232484
	Static duct probes with combi hose connection for pressure measurement hoses Ø 4 7 mm	
J	Insertion length 100 mm	40232981
	Insertion length 150 mm	40232999
	Insertion length 200 mm	40233006
	Measuring hoses	
	PVC hose, inner diameter 4 mm, roll at 25 m	40217841
	PVC hose, inner diameter 6 mm, roll at 25 m	40217850
	Silicone hose, inner diameter 4 mm, roll at 25 m	40208940
	Silicone hose, inner diameter 6 mm, roll at 25 m	40208958
~	Duct connectors for measuring hoses Ø 4 6 mm	40217507
	Weather protection	40241564

Ordering information

Model / Version / Measuring range / Unit / Scale / Ingress protection / Mark pointer / Mounting version / Accessories / Approvals / Certificates / Options

© 09/2008 WIKA Alexander Wiegand SE & Co. KG, all rights reserved. The specifications given in this document represent the state of engineering at the time of publishing. We reserve the right to make modifications to the specifications and materials.

WIKA data sheet PM 07.40 · 05/2020





ICS Schneider Messtechnik GmbH Briesestrasse 59 D-16562 Hohen Neuendorf / OT Bergfelde Tel.: +49 3303 5040-66 Fax: +49 3303 5040-68 E-Mail: info@ics-schneider.de



WIKA Alexander Wiegand SE & Co. KG Alexander-Wiegand-Straße 30 63911 Klingenberg/Germany Tel. +49 9372 132-0 Fax +49 9372 132-406 info@wika.de www.wika.de

Page 5 of 5