

Precision digital pressure gauge Model CPG1500

WIKA data sheet CT 10.51



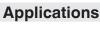








for further approvals, see



- Oil and gas industry
- Maintenance and service facilities
- Calibration service companies and service industry
- Simple calibrations directly on-site
- Pressure test



- Measuring ranges between 0 ... 10,000 bar [0 ... 150,000 psi] and also vacuum and absolute pressure measuring ranges are available
- Accuracy: up to 0.025 % (incl. calibration certificate)
- Intrinsically safe version
- Logger function with up to 50 measured values per second
- Communication with WIKA-Cal software via Bluetooth®



Precision digital pressure gauge, model CPG1500

Description

The model CPG1500 precision digital pressure gauge adopts the concept of an analogue pressure gauge and at the same time works with the precision of a digital calibration instrument. The instrument thus combines the accuracy of digital measurement technology with the simplicity of an analogue measuring instrument and features impressive performance and ease of use.

The CPG1500 offers an accuracy of 0.1 % FS (optionally 0.05% FS or 0.025 % FS) and is temperature-compensated in the range of -10 ... +50 °C [14 ... 122 °F]. Measurements can be displayed in any of 26 pressure and 5 level units, or in custom units to avoid intricate conversions.

The measuring rate can be user-defined to match the type of measurement required. Standard applications usually use three measured values per second.

If required, this measuring rate can also be set to 50 measured values per second.

Via an energy-saving function, the CPG1500 switches automatically into "sleep" mode, in this mode the battery life can be increased up to 2,500 hours.

Through the innovative menu navigation, simple operation is ensured. The clear display, with integral bar graph display and large text area, assists with the effective analysis of the widest variety of measuring locations.

With the Min./Max. function, the minimum and maximum pressures can be accessed immediately and saved automatically.

WIKA data sheet CT 10.51 · 04/2023

Page 1 of 17



Software

WIKA-Cal calibration software is available for the CPG1500. WIKA-Cal also enables, over and above PC-supported calibration, the management of the calibration and instrument data in an SQL database.

As free software solutions for data transfer, WIKA also offers the WIKA-DCS PC software and the myWIKA device app for Android and iOS systems. Bluetooth® is available for the data transfer.

Specifications

Proceure types	· ·			
Pressure types	0 40 000 10 450 000 "	0 40 000 70 450 000 "		
Gauge pressure		0 10,000 bar [0 150,000 psi]		
Absolute pressure		0 0.25 bar abs. to 0 40 bar abs. [0 0.35 psi abs. to 0 400 psi abs.]		
Vacuum and +/- measuring range	-0.25 +0.25 mbar to -1 40 bar [-8 +8 psi to -14.5 300 psi]	•		
Accuracy ^{1) 2)}	 ■ 0.025 % FS ■ 0.05 % FS ■ 0.1 % FS ■ 0.5 % FS → Also see table "Accuracy specification of the content of	■ 0.05 % FS ■ 0.1 % FS		
Connection location	Vertical mounting position, process	s connection lower mount		
Adjustment	Offset and span factor adjustable			
Functions				
Menu functions	 Min./Max. alarm (visual) Power-off function Measuring rate Mean value filter Pressure rate Mean value (via adjustable intellection Level indication Tare offset Indication damping 	erval)		
Memory	Min./Max. memoryIntegrated data logger	· · · · · · · · · · · · · · · · · · ·		
Mean value interval	1 300 seconds, adjustable			
Measuring rate	Max. 50/s			
Data logger ³⁾	■ Cycle time ⇒ Selectable from 1 3,600 s	⇒ Automatic recording of up to 1,000,000 values		
Battery status display	Symbol display with 4 bars indicate	tes the battery status in 25 % steps.		
Case				
Rotatability	The case is rotatable by 330°.	The case is rotatable by 330°.		
Dimensions	→ See dimensions in mm [in], pag	→ See dimensions in mm [in], page 10		
Ingress protection	IP65	IP65		
Weight	Incl. batteries	Approx. 680 g (1.5 lbs)		
	With protective case cap	Approx. 820 g (1.81 lbs)		

It is defined by the total measurement uncertainty, which is expressed with the coverage factor (k = 2) and includes the following factors: the intrinsic performance of the instrument, the measurement uncertainty of the reference instrument, long-term stability, influence of ambient conditions, drift and temperature effects over the compensated range during a periodic zero point adjustment.

FS = Full span = end of measuring range - start of measuring range
The WIKA-Cal software is required to evaluate the logger data
The logger data can be downloaded as a CSV file using the demo version of WIKA-Cal. You can use the live logger for an accurate data analysis or a direct generation of certificates by means of the logger template of the WIKA-Cal.

Digital display		
Display		
Display range	-199999 199999 digits 5 ½-digit 7-segment display (incl. a large matrix area for auxiliary information)	
Display resolution	4 5 1/2 digits; adjustable; depending on the	ne selected pressure unit
Backlighting	Adjustable via key	
Bar graph	0 100 %, 20 individual segments, which show 5 % steps	
Menu languages	Adjustable via menu English German Spanish French	ItalianRussianPolish
Pressure units	Adjustable via menu mbar atm bar Torr psi mmHg Pa cmHg hPa inHg kPa inHg (0 °C) MPa inHg (60 °F) 3 x user-defined unit 1)	 mH₂O inH₂O inH₂O inh₂O inh₂O (4 °C) inh₂O (20 °C) inh₂O (60 °F) kky/m² micron

¹⁾ The user-defined units can only be set via the WIKA-Cal and WIKA-DCS software. The CPG1500 must be fitted with Bluetooth®.

Accuracy specifications		
Accuracy 1) 2)		
Gauge pressure	■ 0.025 % FS ^{3) 4)} ■ 0.05 % FS ³⁾	1 1,000 bar [15 15,000 psi]
	0.1 % FS	1 2,500 bar [15 50,000 psi]
	0.5 % FS	4,000 10,000 bar [60,000 150,000 psi]
Absolute pressure	 ■ 0.025 % FS ^{3) 4)} ■ 0.05 % FS ³⁾ ■ 0.1 % FS 	1 40 bar abs. [15 500 psi abs.]
Vacuum and +/- measuring range	 0.025 % FS ^{3) 4)} 0.05 % FS ³⁾ 0.1 % FS 	-1 0 bar to -1 40 bar and -0.6 +0.6 bar [-14.5 0 psi to -14.5 300 psi, and -8 +8 psi]
Compensated range	-10 50 °C [14 122 °F]	
Reference conditions per IEC 61298-1 5)		
Ambient temperature	15 25 °C [59 77 °F]	
Atmospheric pressure	860 1,060 mbar [12.5 15.4 psig]	
Air humidity	< 95 % r. h. (non-condensing)	
Mounting position	Vertical mounting position, process connection facing downwards.	

¹⁾ It is defined by the total measurement uncertainty, which is expressed with the coverage factor (k = 2) and includes the following factors: the intrinsic performance of the instrument, the measurement uncertainty of the reference instrument, long-term stability, influence of ambient conditions, drift and temperature effects over the compensated range during a periodic zero point adjustment.

2) FS = Full span = end of measuring range - start of measuring range

3) At a measuring rate of ≤ 3 measured values per second

4) Only with ≥ 0 ... 1 bar up to ≤ 0 ... 1,000 bar (≥ 0 ... 15 psi up to ≤ 0 ... 14,500 psi), at reference conditions 23 °C ± 3 °C

5) Calibrated at 23 °C [74 °F] and in a vertical mounting position, pressure connection facing downwards.

Pressure ranges, gauge pressure

bar	
0 0.1	0 200
0 0.25	0 250
0 0.4	0 400
0 0.6	0 600
0 1	0 700 ¹⁾
0 1.6	0 1,000 1)
0 2.5	0 1,600 ¹⁾
0 4	0 2,500 ¹⁾
06	0 4,000 1)
010	0 5,000 ¹⁾
0 16	0 6,000 1)
0 25	0 7,000 1) 2)
0 40	0 8,000 1) 2)
0 60	0 9,000 1) 2)
0 100	0 10,000 1) 2)
0 160	

psi	
05	0 2,000
0 10	0 3,000
0 15	0 5,000
0 20	0 6,000
0 30	0 8,000
0 50	0 10,000 ¹⁾
0 60	0 15,000 ¹⁾
0 100	0 20,000 1)
0 150	0 30,000 1)
0 160	0 40,000 1)
0 200	0 50,000 ¹⁾
0 300	0 60,000 1)
0 500	0 75,000 ¹⁾
0700	0 100,000 ^{1) 2)}
0 1,000	0 150,000 ^{1) 2)}
0 1,500	

Pressure ranges, absolute pressure

bar abs.		
0 0.25	06	
0 0.4	07	
0 0.6	0 10	
0 1	0 16	
0 1.6	0 20	
0 2.5	0 25	
0 4	0 40	

psi abs.	
0 3.5	0 60
05	0 100
0 10	0 150
0 15	0 200
0 20	0 300
0 30	0 500
0 50	

Pressure ranges, vacuum and +/- measuring range

bar	
-0.25 +0.25	-1 7
-0.4 +0.4	-1 9
-0.6 +0.6	-1 10
-1 0	-1 15
-1 +0.6	-1 24
-1 1.5	-1 25
-1 2.5	-1 39
-1 3	-1 40
-1 5	

psi	
-14.5 0	-8 +8
-14.5 +15	-5 + 5
-14.5 40	-3 +3
-14.5 70	-8 0
-14.5 100	-5 0
-14.5 130	-3 0
-14.5 300	

Other measuring ranges on request.

Not possible as flush version > 600 bar [10,000 psi]
 Measuring range not possible with CSA approval.

Further details on: Measuring range			
Overpressure limit			
3 times	< 25 bar	< 360 psi	
2 times	> 25 ≤ 600 bar	> 360 ≤ 8,700 psi	
1.5 times	> 600 ≤ 1,600 bar	> 8,700 ≤ 25,000 psi	
1.3 times	> 1,600 ≤ 6,000 bar	> 25,000 ≤ 85,000 psi	
1.1 times	> 6,000 bar	> 85,000 psi	
Display	> 110 % FS or -10 % FS		
Vacuum resistance	Yes		

Process connection		
Standard	Thread sizes	Possible measuring ranges
EN 837	■ G ¼ B ■ G ½ B ■ G % B ■ G ¼ female thread	≤ 1,000 bar [≤ 15,000 psi]
	G ½ B flush with O-ring (NBR)	2.5 60 bar [60 6,000 psi]
	G 1 B flush with O-ring (NBR)	0.4 16 bar [16 200 psi]
ANSI/ASME B1.20.1	 ½ NPT ¼ NPT ½ NPT female thread ¼ NPT female thread ½ NPT male thread 	≤ 1,000 bar [≤ 15,000 psi]
DIN 16288	M20 x 1.5	≤ 1,000 bar [≤ 15,000 psi]
ISO 7 (DIN 2999)	R ½	≤ 1,000 bar [≤ 15,000 psi]
DIN EN ISO 1179-2	G ½ male on G 1/8 female	≤ 400 bar [≤ 5,800 psi]
-	M16 x 1.5 female, with sealing cone	≥ 1,600 bar [≥ 20,000 psi]
	■ M20 x 1.5 female, with sealing cone ■ 9/16-18 UNF female F 250-C	1,600 7,000 bar [20,000 100,000 psi]

Further details on: Process connection		
Process connection adapter 1)	■ Without ■ G ½ to ¼ NPT ■ G ½ to ½ NPT	
Sealing	■ NBR ■ EPDM	
Other versions		
Oil- and grease-free	Per G93:2019 level D (< 220 mg/m²)	
Oxygen, oil- and grease-free	 Per G93:2019 level D (< 220 mg/m²) Particle < 1,000 μm 	
Material		
Case	Aluminium die-casting, nickel-plated	
Wetted parts	Stainless steel 316	■ ≤1,000 bar [≤15,000 psi] ■ -1 < 40 bar [-14.5 < 500 psi]
	Stainless steel 1.4534	> 1,000 bar [>15,000 psi]
	Stainless steel 316 + Elgiloy® cell 2.4711	> 40 bar ≤ 1,000 bar [> 500 ≤ 15,000 psi]
Internal pressure transmission medium	Synthetic oil	With measuring ranges up to ≤ 25 bar [≤ 360 psi]
	Halocarbon oil	For oxygen version

¹⁾ Only possible for thread size G % B.

 $[\]rightarrow$ For drawings of process connections, see page 11

Output signal		
Communication		
Interface	Bluetooth® 1)	For Low Energy version 4.0
		For Classic version 2.1

Requires a PC with at least Bluetooth® 2.1 interface
 Bluetooth® Low Energy (= LE) is required to communicate with an iOS-enabled mobile device via the myWIKA device smartphone app.
 Communication with iOS-enabled devices is supported up to and including iOS version 15.

Radio standard			
Bluetooth® 1)			
Version	Bluetooth® Low Energy 4.0		
	Bluetooth® Classic 2.1		
Frequency range	2,400 2,500 MHz	2,400 2,500 MHz	
HF output power	Max. 2 dBm (+ 2 dBi)		
Number of channels	Classic	79	
	Low Energy	40	
Channel spacing	Classic	1 MHz	
	Low Energy	2 MHz	
Bandwidth	1 or 2 MHz		
Max. output power	4 dBm / 10 mW		

¹⁾ Requires a PC with at least Bluetooth® 2.1 interface Bluetooth® Low Energy (= LE) is required to communicate with an iOS-enabled mobile device via the myWIKA device smartphone app. Communication with iOS-enabled devices is supported up to and including iOS version 15.

Voltage supply and performance data		
Battery 3 x 1.5 V AA alkaline batteries 1)		
Maximum voltage DC 4.95 V		
Battery life	Typically 2,000 2,500 h (without backlighting and with Bluetooth® not active)	

¹⁾ For hazardous areas, only approved models are permitted. These are listed separately in the operating instructions and in the additional information.

Operating conditions	
Medium temperature range	-10 +50 °C [14 122 °F] Lower temperature limit above the freezing point of the medium
Operating temperature	-10 +50 °C [14 122 °F]
Storage temperature range	-20 +70 °C [-4 +158 °F]
Relative humidity, condensation	< 95 % r. h. (non-condensing)
Permissible media	All liquids and gases which are compatible with 316 stainless steel

Approvals

Logo	Description	Region
CE	EU declaration of conformity	European Union
	EMC directive EN 61326 emission (group 1, class B) and immunity (industrial environment)	
	Pressure equipment directive PS > 200 bar, module A, pressure accessory	
	RED - radio equipment directive EN 300 328 harmonised frequency range 2,400 2,500 MHz is used; Bluetooth® Classic, max. transmission power 10 mW. The instrument may be used without restrictions in the EU and in the countries of the EFTA.	
	RoHS directive	
	Radio Law Japan Radio approval	Japan
FC	Federal Communications Commission (FCC) for US Radio approval	USA
-	Innovation, Science and Economic Development (ISED) for Canada Radio approval	Canada

Optional approvals

Logo	Description		Region
€ x	EU declaration of conformity ATEX directive Hazardous areas		European Union
	Ex i Zone 0 gas Zone 1 connection to zone 0 gas Zone 1 gas	II 1G Ex ia IIC T4 Ga II 1/2G Ex ia IIC T4 Ga/Gb II 2G Ex ia IIC T4 Gb T4 at -10 +50 °C	
IEC PÉCEX	IECEx (option) Hazardous areas Ex i Zone 0 gas Zone 1 connection to zone 0 gas Zone 1 gas Zone 2 gas	Ex ia IIC T4 Ga Ex ia IIC T4 Ga/Gb Ex ia IIC T4 Gb Ex ia IIC T4 Gc T4 at -10 +50 °C	International
c us	CSA (only up to 6,000 bar [85,000 psi]) Safety (e.g. electr. safety, overpressure,) Class - 3631 06 - Electrical measurement and inspection equipment Class - 3631 86 - Electrical equipment for measurement - certified according to US standards Hazardous areas Class - 2258 04 - PROCESS CONTROL EQUIPMENT - Intrinsically-safe, Entity - hazardous area Ex i Class I, Zone 0 Ex ia IIC T4 Ga		USA and Canada

Logo	Description		Region
EHLEx	EAC ■ EMC directive ■ Hazardous areas		Eurasian Economic Community
	Ex i Zone 0 gas Zone 1 connection to zone 0 gas Zone 1 gas	Ex ia IIC T4 Ga Ex ia IIC T4 Ga/Gb Ex ia IIC T4 Gb T4 at -10 +50 °C	
-	MChS Permission for commissioning		Kazakhstan
-	PAC Ukraine Metrology, measurement technology		Ukraine
-	CRN Safety (e.g. electr. safety, overpressure,)		Canada

Certificates

Certificate	
Calibration 1)	 3.1 inspection certificate per EN 10204 (factory calibration) DAkkS calibration certificate (traceable and accredited in accordance with ISO/IEC 17025)
Recommended calibration interval	1 year (dependent on conditions of use)

¹⁾ Calibrated in vertical mounting position with process connection facing downwards

Patents, property rights

Patent number	Description
US D 803.082 S	Design patent

 $[\]rightarrow$ For approvals and certificates, see website

Safety-related characteristic values (Ex)

Permissible temperature ranges

Parameters	
Ambient temperature range (T _a)	-10 ≤ Ta ≤ +50 °C
Max. medium temperature range (T _m)	-10 ≤ Tm ≤ +50 °C

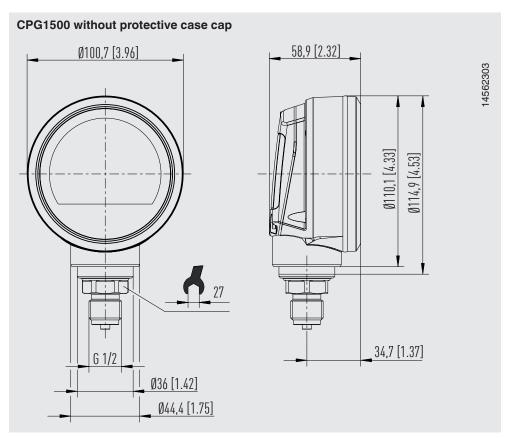
Battery supply (optional)

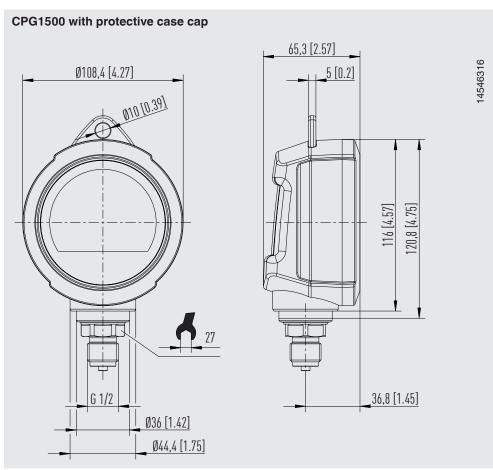
Parameters	
Rated voltage (3 x AA batteries)	DC 4.5 V
Max. voltage (sparking)	DC 4.95 V

High-frequency output with Bluetooth®

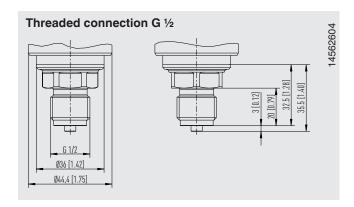
Parameters	
Output frequency	2,400 2,500 MHz
Nominal output power	10 mW
Max. output power (under fault conditions for "ia")	490 mW

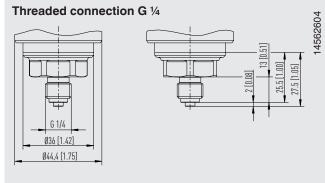
Dimensions in mm [in]

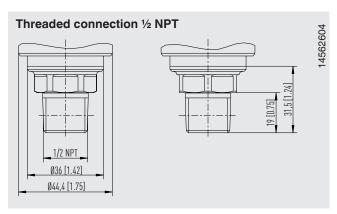


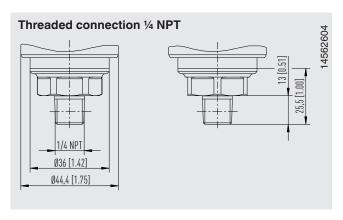


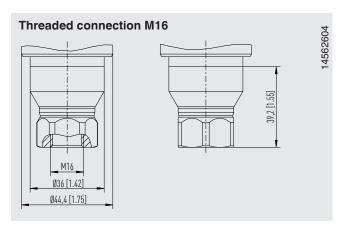
Process connections

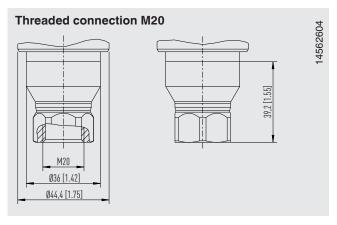


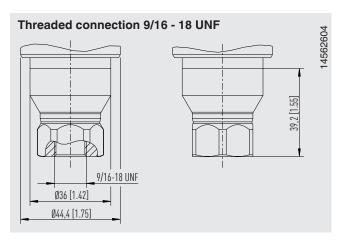




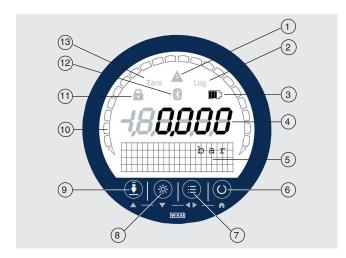








Front foil



- (1) Warning notice for:
 - Exceeding or dropping below the pressure range
 - Exceeding or dropping below the temperature range
 - Logger memory is more than 90 % full
 - Instrument error or battery status < 10 %
- ② Log

Logger function active/inactive

- (3) Battery status
- 4 Pressure indication
- (5) Matrix field
 Serves as menu and secondary display
- (6) On/Off button
- (7) MENU button

Calling up the menu

8 LIGHT button

Turning the backlighting on and off

(9) **ZERO** button

The current pressure value will be set to "0" (gauge) or reference pressure (abs.)

10 Bar graph

Indicates the current pressure graphically

(11) Lock symbol

Menu button or ZERO button locked/unlocked

12 Bluetooth® symbol

Bluetooth® active/inactive

(13) Tare

TARE active/inactive

App "myWIKA device"



Via the app "myWIKA device" and the Bluetooth® connection, the CPG1500 can be configured for calibration and logging tasks in a convenient way through a mobile phone. During the pressure measurement, the value is displayed in the required unit directly on the phone.

Moreover, further parameters like temperature and rate of change of pressure can be monitored. It is also possible to retrieve more detailed

instrument information directly from the WIKA website. In addition, the app allows configuration, control and saving of log procedures.

Logs that were saved on the mobile phone can be transferred to a PC and be read by WIKA-Cal. This enables them to be processed further and the app forms the final part of a complete solution for handling data from the CPG1500.

In the basic setting of the CPG1500, a distinction can be made between the communication types of Bluetooth[®] Classic alone or Bluetooth[®] Classic and Bluetooth[®] Low Energy (= LE).

Bluetooth® Low Energy (= LE) is required to communicate with an iOS-capable mobile phone or tablet via the myWIKA device smartphone app.

To connect to a PC or an Android-enabled device, it is recommended to choose Bluetooth Classic.



For iOS-based mobile phones, the app is available in the Apple Store under the link below.



For mobile phones with an Android operating system, the app is available in the Play Store under the link below.

Download here



Download here



WIKA-Cal calibration software

Easy and fast creation of a high-quality calibration certificate

The WIKA-Cal calibration software is used for generating calibration certificates or logger protocols for pressure measuring instruments and is available as a demo version for a cost-free download.

To switch from the demo version to a licenced version, a USB dongle with a valid licence must be purchased.

The preinstalled demo version changes automatically to the selected version when plugging in the USB dongle and remains available as long as the USB dongle is connected to the PC.

- The user is guided through the calibration or logger process
- Management of calibration data and instrument data
- Intelligent preselection via SQL database
- Menu languages: German, English, Italian, French,
 Dutch, Polish, Portuguese, Romanian, Spanish, Swedish,
 Russian, Greek, Japanese, Chinese
 More languages are due with software updates
- Customer-specific complete solutions possible
- Maximum degree of automation in connection with our CPx series

The supported instruments are continuously expanded and even customer-specific adaptations are possible.

For further information, see data sheet CT 95.10



There are two licences available for WIKA-Cal in conjunction with a precision pressure measuring instrument of the CPx series

The WIKA-Cal calibration software is available both for reading the logger data stored in the precision digital pressure gauge as well as for online calibrations together with a PC. The scope of software functions depends on the selected licence. Several licences can be combined on one USB dongle.

Cal-Template (demo version)	Cal-Template (light version)	Log-Template (full version)				
Fully automatic calibration	Semi-automatic calibration	■ Live measured value recording for a				
Limitation to two measuring points	No limitation of the measuring points approached	certain period of time with selectable interval, duration and start time Readout of the integrated data logger of				
 Creation of 3.1 inspection certificates per DIN EN 10204 Calibration data can be exported to Excel[®] template or XML file Calibration of pressure measuring instruments 		the precision digital pressure gauge Creation of logger protocols with graphic and/or tabular representation of the measuring results in PDF format Possibility of exporting measuring results as CSV file				
Ordering information for your enquiry for a single licence:						
Is available for a cost-free download	WIKA-CAL-LZ-Z-Z	WIKA-CAL-ZZ-L-Z				
	WIKA-CAL-LZ-L-Z					

WIKA-DCS configuration software

As a supplement to the model CPG1200 and CPG1500 digital pressure gauges, in addition to the WIKA-Cal calibration software, the WIKA-DCS configuration software is also available.

With the help of the software, the instruments can be easily configured, either via the USB or Bluetooth® connection. The configuration includes, for example, setting the indication unit, displaying the temperature, min./max values and other menu settings.

The software also enables the configuration, control and storage of logger operations.

- Configuring the instrument
- Configuring logger sequences with the CPG1200/ CPG1500
- Carrying out logger sequences with the CPG1200/ CPG1500
- Downloading log files from the CPG1200/CPG1500
- Download the logger protocols as a CSV file
- Menu languages: German, English, French and Spanish



Minimum system requirements		
Processor	Intel® Pentium® 4 or AMD Athlon® 64	
Software	 Microsoft® Windows® XP with Service Pack 3 Windows® 7 with Service Pack 1 Windows® 8 Windows® 10 	
Storage	1 GB RAM and 1 GB free hard disc space (no installation possible on portable flash storage media)	
Display	1024×768 pixel screen resolution (1280 x 800 pixel recommended) with 16-bit colour depth and 256 MB VRAM	

Microsoft® and Windows® are registered trademarks of Microsoft Corporation in the United States and other countries.

Bluetooth® is a registered trademark of Bluetooth SIG, Inc..

Complete test and service cases

The available test and service cases are individually equipped according to your needs.

There is a differentiation between 2 different variants.

Case variants and existing recesses	Pneumatic service kit	Hydraulic service kit
Recesses for standard components		
Precision digital pressure gauge model CPG1500	х	Х
Sensor connection cable 1.1 m [3.3 ft]	Х	x
Sealing set	Х	х
Pneumatic hand test pump, model CPP30	Х	-
Hydraulic hand test pump, model CPP700-H or CPP1000-H	-	х
Ordering information for your enquiry	CPG-KITP	CPG-KITH
For further specifications, see data sheet	CT 93.01	CT 93.02

Recommended pressure generation				
Hand test pump	Pneumatic Model CPP30	Hydraulic Model CPP700-H/CPP1000-H		
Pressure range	-0.95 +35 bar [-28 inHg +500 psi]	■ 0 700 bar [0 10,000 psi] ■ 0 1,000 bar [0 14,500 psi]		
For further specifications, see data sheet	CT 91.06	CT 91.07		



The recommended hand test pumps and service cases are not approved for use in hazardous areas!



Pneumatic service kit incl. pneumatic hand test pump



Hydraulic service kit incl. hydraulic hand test pump

Accessories

		Order code
Description 1)		CPG-A-15-
	Alkaline batteries - Ex-approved 3 x 1.5 V AA	-C-
	Protective case cap - Ex-approved For CPG1500 case Only approved protective case caps may be used in Ex areas! You can find further information on this in the instructions.	-G-
000	Sealing set Consisting of: ■ 4 x G ½ USIT seals ■ 2 x G ¼ USIT seals ■ Plastic box	-D-
-	Dips (Diaphragm Impact Protection System) For M16 x 1.5 Pressure range: 1,600 2,500 bar	-0-
	For M16 x 1.5 Pressure range: > 4,000 bar	-P-
	For M20 x 1.5 Pressure range: 1,600 2,500 bar	-Q-
	For M20 x 1.5 Pressure range: > 4,000 bar	-R-
	For 9/16-18 UNF Pressure range: 1,600 2,500 bar	-S-
	For 9/16-18 UNF Pressure range: > 4,000 bar	-T-
	Instrument mounting bracket 90° Material: Aluminium Screws: stainless steel Not approved in hazardous area for Zone 0! Only approved in hazardous area for Zone 1 and Zone 2!	-1-
	Plastic case For 1 x CPG1500 for storage and transport The plastic case is not permitted to be used in hazardous areas!	-5-
	Plastic case For 3 x CPG1500 for storage and transport The plastic case is not permitted to be used in hazardous areas!	-6-
	Plastic case For 1 x digital pressure gauge, 1 x CPP700-H hydraulic hand test pump The plastic case is not permitted to be used in hazardous areas!	-N-
	For 1 x digital pressure gauge, 1 x CPP7-H or CPP30 pneumatic hand test pump The plastic case is not permitted to be used in hazardous areas!	-L-

Scope of delivery

- Precision digital pressure gauge model CPG1500
- 3 x 1.5 V AA alkaline batteries
- Operating instructions
- Calibration certificate



Precision digital pressure gauge with protective case cap, model CPG1500

Ordering information

CPG1500 / Version / Explosion protection / Instrument variant / Unit / Pressure type / Measuring range / Process connection / Wetted parts / Version for specific media / Accuracy / Type of certificate / Communication / Data logger / protective case cap / Software / Carrying case / Further approvals / Additional accessories / Additional ordering information

© 04/2016 WIKA Alexander Wiegand SE & Co. KG, all rights reserved.

The specifications given in this document represent the state of engineering at the time of publishing. We reserve the right to make modifications to the specifications and materials.

WIKA data sheet CT 10.51 · 04/2023

Page 17 of 17



Your WIKA Sales Partner

ICS Schneider Messtechnik GmbH

Briesestrasse 59

D-16562 Hohen Neuendorf / OT Bergfelde

Tel.: +49 3303 5040-66 Fax: +49 3303 5040-68 E-Mail: info@ics-schneider.de



WIKA Alexander Wiegand SE & Co. KG Alexander-Wiegand-Straße 30 63911 Klingenberg/Germany Tel. +49 9372 132-0 info@wika.de www.wika.de