

Pressure gauge per EN 837-1 with mounted diaphragm seal With threaded connection, threaded design Model DSS10M

WIKA data sheet DS 95.01

Applications

- For aggressive, hot, corrosive, environmentally hazardous or toxic media
- Chemical and petrochemical industries
- Process industry

Special features

- Process connection with thread for direct threaded connection
- Version with internal diaphragm
- Diaphragm seal parts screwed together
- Universal application



Diaphragm seal system, model DSS10M

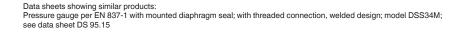
Description

Diaphragm seal systems are used to protect the pressure measuring instrument from aggressive, adhesive, crystallising, corrosive, highly viscous, environmentally hazardous or toxic media. The diaphragm made of stainless steel provides for the separation from the medium. The pressure is transmitted to the measuring instrument via the system fill fluid which is inside the Diaphragm seal system.

Due to its design, the DSS10M can be used universally. A replacement of the lower body is possible (e.g. when changing the process connection) without having to carry out modifications on the diaphragm seal system. Mounting of the diaphragm seal to the measuring instrument is made via direct mounting as standard.

The DSS10M is particularly well suited for aggressive or hot media. This instrument is mainly geared to applications in the process industry.

WIKA data sheet DS 95.01 · 09/2018





Specifications

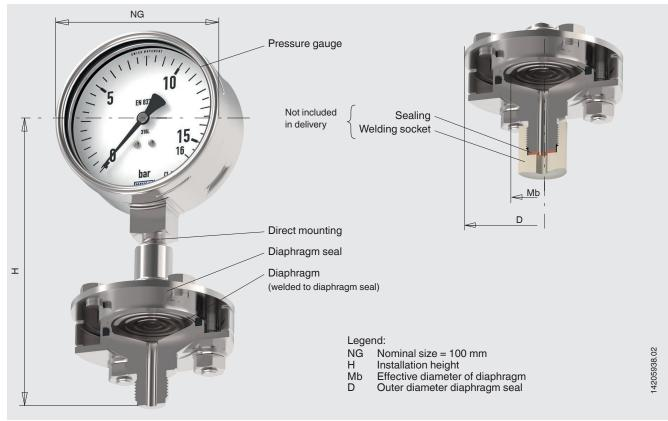
| Model DSS10M | | | | | |
|---|--|--|--|--|--|
| Version | Pressure gauge with Bourdon tube per EN 837-1, screwed to diaphragm seal | | | | |
| Nominal size (NS) | 100 | | | | |
| Accuracy class | 1.0 | | | | |
| Scale range | 0 1 to 0 60 bar [0 15 to 0 800 psi] or all other equivalent vacuum or combined pressure and vacuum ranges | | | | |
| Pressure limitation | Steady:Full scale valueFluctuating:0.9 x full scale valueShort time:1.3 x full scale value | | | | |
| Permissible temperature range Medium Ambient Storage | -10 150 °C [14 302 °F] 10 40 °C [50 104 °F] 10 60 °C [50 140 °F] | | | | |
| Ingress protection | IP65 per IEC/EN 60529 | | | | |
| Material wetted non-wetted | Diaphragm: Stainless steel CrNi-Stahl 1.4435 [316L] or Hastelloy C276 Diaphragm seal: CrNi-Stahl 1.4435 [316L] or Hastelloy C276 Dial, pointer: Aluminium Case: Stainless steel 1.4301 [304] Diaphragm seal, pressure element: Stainless steel Window: Laminated safety glass | | | | |
| Level of cleanliness of wetted parts | Oil and grease free per ASTM G93-03 level F and ISO 15001 (< 1,000 mg/m ²) | | | | |
| System fill fluid | Silicone oil KN 2 for general applications | | | | |

Scale ranges in bar [psi]

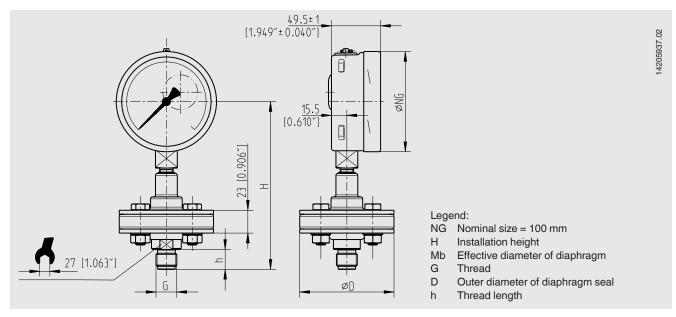
| Gauge pressure | | | | |
|----------------|--------------|--------------|--------------|----------------|
| 0 1 [0 15] | 0 1.6 [0 25] | 0 2.5 [0 40] | 0 4 [0 60] | 0 6 [0 100] |
| 0 10 [0 160] | 0 16 [0 250] | 0 25 [0 400] | 0 40 [0 600] | 0 60 [0 1,000] |

| Vacuum and +/- scale range | | | | | | | |
|----------------------------|-----------------------|------------------------|--|--|--|--|--|
| -1 +5 [-30 inHg +70] | -1 +9 [-30 inHg +130] | -1 +10 [-30 inHg +145] | | | | | |

Model DSS10M illustrated on a pipe socket



Dimensions in mm [in]



Type of process connection: Threaded connection, threaded design

| Wetted parts | G | Dimensions in mm [in] | | | | |
|----------------------|---------|-----------------------|-------------|------------|------------|------------|
| | | NG | н | D | Mb | h |
| Stainless steel | G ½ | 100 [3.937] | 169 [6.654] | 95 [3.740] | 52 [2.047] | 20 [0.787] |
| 1.4404/1.4435 [316L] | 1⁄2 NPT | | 168 [6.614] | | | 19 [0.748] |
| Hastelloy C276 | G ½ | | 203 [7.992] | | | 20 [0.787] |
| | 1⁄2 NPT | | 202 [7.953] | | | 19 [0.748] |

Certificates (option)

3.1 inspection certificate per EN 10204 (e.g. material proof for wetted metallic parts, calibration certificate)

Approvals and certificates, see website

Ordering information

Scale range / Process connection (type of process connection, pipe standard, pipe dimension) / Parts / Certificates

© 02/2017 WIKA Alexander Wiegand SE & Co. KG, all rights reserved. The specifications given in this document represent the state of engineering at the time of publishing. We reserve the right to make modifications to the specifications and materials.

WIKA data sheet DS 95.01 · 09/2018



09/2018 EN

ICS Schneider Messtechnik GmbH Briesestrasse 59 D-16562 Hohen Neuendorf / OT Bergfelde Tel.: +49 3303 5040-66 Fax: +49 3303 5040-68 E-Mail: info@ics-schneider.de



WIKA Alexander Wiegand SE & Co. KG Alexander-Wiegand-Straße 30 63911 Klingenberg/Germany Tel. +49 9372 132-0 Fax +49 9372 132-406 info@wika.de www.wika.de

Page 5 of 5