

Diaphragm monitoring system with threaded connection For the chemical and petrochemical industries Model DMS34

WIKA data sheet DS 95.18

Applications

- Chemical/petrochemical industry, oil/gas industries
- For applications with hydrofluoric acid content
- For aggressive and critical media
- Pressure/vacuum measurement on pipelines or vessels

Special features

- Double-diaphragm system to ensure the separation of the process and the pressure measuring instrument
- Process connection with thread to provide for direct threaded connection
- All welded version with internal diaphragm
- System from Monel



Diaphragm monitoring system, model DMS34

Description

The WIKA combination of diaphragm seal, pressure measuring instrument and monitoring element is ideally suited for the harshest measuring tasks. The system can withstand aggressive, contaminated or hot media and ensures a secure connection between the medium and the diaphragm monitoring system.

The patented diaphragm monitoring has been designed specifically for the highest safety requirements in the chemical and petrochemical industries.

On the double-diaphragm system a second, internal diaphragm in the pressure measuring instrument ensures the reliable separation of the environment and the process in the event of a diaphragm rupture. The measuring function of the overall system remains unrestricted, nevertheless it must be replaced immediately.

Mounting of the diaphragm seal to the pressure measuring instrument is made as direct mounting as standard. A fluid inside the system, which is explicitly chosen to suit the particular application, hydraulically transmits the pressure to the pressure measuring instrument.

Diaphragm monitoring systems with the WIKA model 990.34 diaphragm seals are used successfully in applications with hydrofluoric acid content.

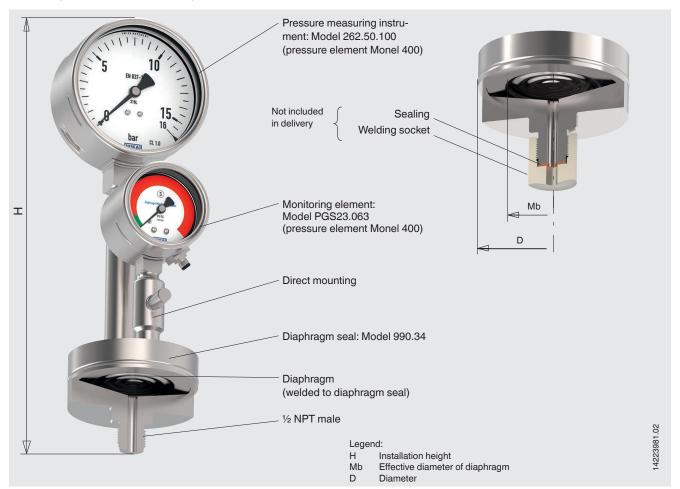
The model DMS34 is a patented WIKA development, see e.g. patent DE 19949831, and is subject to further pending patents, e.g. US 2018180505, DE 102016015447, CN 108240885.

VALUE

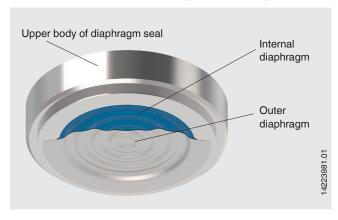
Part of your business

Illustrative example of a diaphragm monitoring system

The diaphragm monitoring system is a combination of pressure measuring instrument and diaphragm seal with an additional monitoring element for the diaphragm condition.



Functional principle of diaphragm monitoring



Diaphragm rupture

In the event of a diaphragm rupture, the pressure monitored in the intermediate space increases. As soon as the display of the monitoring element exceeds the preset limit value, an electrical/optical alarm signal is issued. This signals a diaphragm rupture.

WIKA's double-diaphragm design is the solution for critical processes where neither the medium should find its way into the environment, nor should the system fill fluid find its way into the product.

Normal operation

In normal operation, the pressure measurement and the diaphragm monitoring operate without limitations within the performance limits of the overall system design.

The space between the two diaphragms is evacuated. This vacuum is measured with the monitoring element and the status is displayed in the green area; there is no electrical alarm signal.

Safety

The measuring technology of the monitoring element withstands the process pressure despite the diaphragm rupture. The measuring function of the overall system remains unrestricted. The process reliability is guaranteed because the materials of the two diaphragms are made of the same material as the wetted parts of the diaphragm seal. The overall system is, nevertheless, damaged and must be replaced immediately.

Specifications

Diaphragm seal system			
Version	Pressure measuring instrument welded to diaphragm seal		
Scale range			
Gauge pressure	0 2.5 bar (0 40 psi) 0 4 bar (0 60 psi) 0 16 bar (0 250 psi) 0 25 bar (0 400 psi)	0 6 bar (0 1.000 psi) 0 10 bar (0 150 psi) 0 40 bar (0 600 psi)	
Vacuum ¹⁾	-1 +1.6 bar (-30 inHg +25 psi) -1 +5 bar (-30 inHg +70 psi) -1 +15 bar (-30 inHg +220 psi)	-1 +3 bar (-30 inHg +45 psi) -1 +10 bar (-30 inHg +145 psi) -1 +25 bar (-30 inHg +360 psi)	
Permissible temperature range Medium Ambient Storage	10 150 °C (50 302 °F) 10 40 °C (50 104 °F) 10 60 °C (50 140 °F)		
Ingress protection per IEC/EN 60529	IP65		
Material ²⁾ wetted	Diaphragm: Monel 400 2.4360; UNS 04400 Diaphragm seal: Monel 400 2.4360; UNS 04400		
Mounting type	Direct mounting		
Level of cleanliness of wetted parts	Oil and grease free per ASTM G93-03 level F WIKA standard (< 1,000 mg/m²)		
System fill fluid	KN 21 halocarbon		

¹⁾ Under vacuum, the diaphragm monitoring function is only possible to a limited extent

²⁾ Other materials on request

Monitoring element 3)	Switch contact and dial with red/green areas (contact pressure gauge, model PGS23.063)	Dial with red/green areas (Bourdon tube pressure gauge, model 232.30.063)	
Dial display	Pointer in green range → Outer diaphragm intact Pointer in red range → Outer diaphragm defective		
Nominal size	63 (2.5")		
Material Case Pressure element Movement Bayonet ring Pointer/dial Window	Stainless steel, with solid baffle wall (Solidfront) and blow-out back Monel 400 2.4360; UNS 04400 Stainless steel Stainless steel Aluminium Laminated safety glass		
Switch behaviour	Switch point set to -0.2 bar rel. and rising pressure Switch point not reached → Outer diaphragm intact Switch point reached → Outer diaphragm defective	Without	
Switch contact	Reed switch model 851 No control unit and no power supply required Direct switching up to 150 V, 0.5 A Also suitable for direct triggering of a programmable logic controller (PLC) Free from wear as without contact	Without	
Electrical connection	Cable bushing with 2 m cable (optional connectors available on request)	Without	
Ingress protection per IEC/EN 60529	IP65	IP54	

³⁾ In the event of a diaphragm rupture, the diaphragm monitoring is specified for process pressures \geq 0 bar rel.

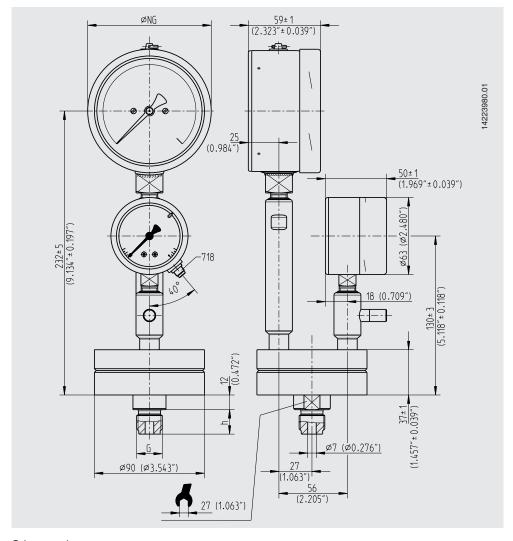
The model PGS23.063 is recommended, since the electrical switch contact can be used for external alarm devices For further information on the models PGS23.063 and 232.30.063 see data sheets PV 22.03 and PM 02.04

Pressure measuring instrument: Bourdon tube pressure gauge model 262.50.100				
Nominal size	100 mm (4.0")			
Pressure limitation	Steady: Fluctuating: Short time:	3/4 x full scale value 2/3 x full scale value Full scale value		
Material Case/bayonet ring Pressure element Movement Dial Adjustable pointer Window	Stainless steel 316L Monel 400 Stainless steel 316L Aluminium, white, black lettering Aluminium, black Laminated safety glass			
Ingress protection per IEC/EN 60529	IP65			

For further information on model 262.50.100 see data sheet PM 02.02

Diaphragm seal: Model 990.34	
Type of process connection	DN 72 PN 40, threaded connection, male thread ½ NPT

Dimensions in mm (in)



Other versions on request

Certificates (option)

- 2.2 test report per EN 10204 (e.g. surface finish quality of wetted parts)
- 2.2 certification per NACE MR 1705 and MR 103
- 3.1 inspection certificate per EN 10204 (e.g. material proof, wetted metal parts with suppliers' certificate (melting analysis), measurement accuracy: Listing of the single measured values)
- Others on request

Patents, property rights

- Diaphragm monitoring for diaphragm seals (US 2018180505, DE 102016015447, CN 108240885, NL 2019251)
- Diaphragm of diaphragm seal (DE 19949831)

Approvals and certificates, see website

© 04/2017 WIKA Alexander Wiegand SE & Co. KG, all rights reserved. The specifications given in this document represent the state of engineering at the time of publishing. We reserve the right to make modifications to the specifications and materials.

WIKA data sheet DS 95.18 · 03/2019

Your WIKA Sales Partner



ICS Schneider Messtechnik GmbH

Briesestrasse 59

D-16562 Hohen Neuendorf / OT Bergfelde

Tel.: +49 3303 5040-66 Fax: +49 3303 5040-68 E-Mail: info@ics-schneider.de



Page 5 of 5

63911 Klingenberg/Germany +49 9372 132-0 +49 9372 132-406 Fax

info@wika.de www.wika.de

03/2019 EN